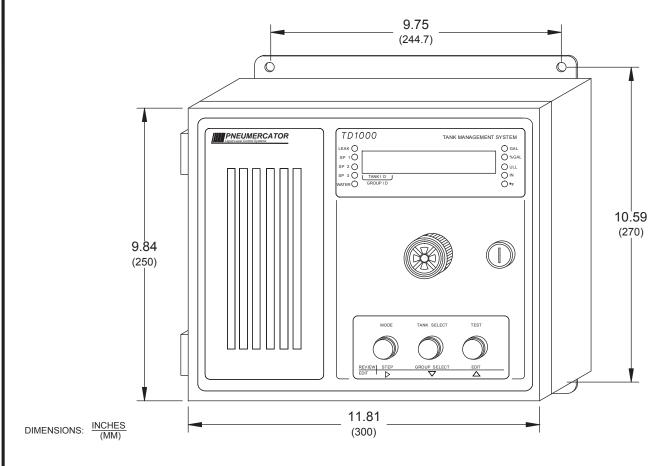
MODEL TD1000

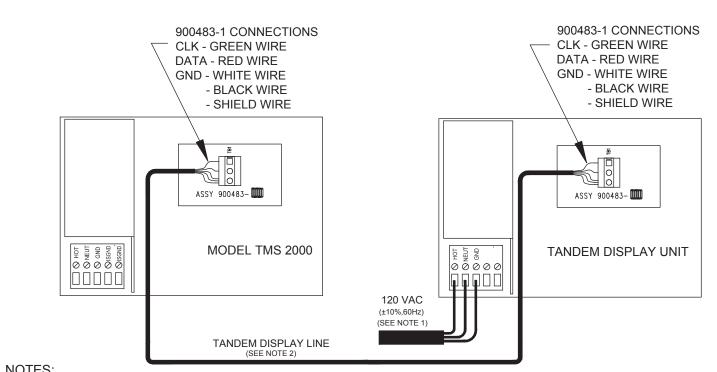


- REMOTE DISPLAY OPERATES IN TANDEM WITH TMS2000 OR TMS3000 CONSOLES
- REMOTE DISPLAY CAN OPERATE UP TO 500' FROM THE MAIN TMS CONSOLE
- REMOTE DISPLAY HAS ALL FUNCTIONS OF THE MAIN TMS CONSOLE EXCEPT PRINTER
- SYSTEM INCLUDES PLUG-IN REMOTE DISPLAY DRIVER BOARD FOR TMS2000 OR TMS3000 CONSOLES
- AVAILABLE IN NEMA 12, 4 AND 4X CONFIGURATIONS
- OPERATING VOLTAGE: 110/220 VAC, 50/60 Hz

PNEUMERCATOR CO., INC

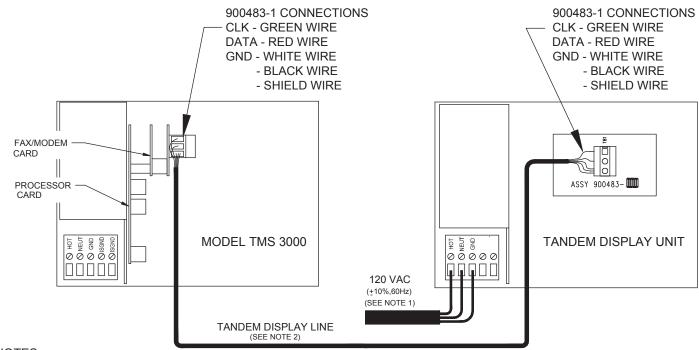
TEL: (631) 293-8450 FAX: (631) 293-8533 PNEUMERCATOR TECHNICAL SUPPORT 1 (800) 209-7858

BUL 157A 08/00



NOTES:

- 1. FOR PROPER OPERATION, THE TANDEM DISPLAY UNIT MUST BE POWERED UP EITHER PRIOR TO OR SIMULTANEOUSLY WITH THE TMS 2000. THIS CAN BE DONE EITHER MANUALLY EVERYTIME THE SYSTEM IS POWERED UP OR CAN BE ACHIEVED AUTOMATICALLY BY POWERING THE TANDEM DISPLAY UNIT FROM THE SAME CIRCUIT BREAKER AS THE TMS 2000.
- 2. TANDEM DISPLAY LINE TO BE BELDEN 8723, CAROL C1352 OR EQUIVALENT.



NOTES:

- 1. FOR PROPER OPERATION, THE TANDEM DISPLAY UNIT MUST BE POWERED UP EITHER PRIOR TO OR SIMULTANEOUSLY WITH THE TMS 3000. THIS CAN BE DONE EITHER MANUALLY EVERYTIME THE SYSTEM IS POWERED UP OR CAN BE ACHIEVED AUTOMATICALLY BY POWERING THE TANDEM DISPLAY UNIT FROM THE SAME CIRCUIT BREAKER AS THE TMS 3000.
- 2. TANDEM DISPLAY LINE TO BE BELDEN 8723, CAROL C1352 OR EQUIVALENT.

BUL 157A 08/00